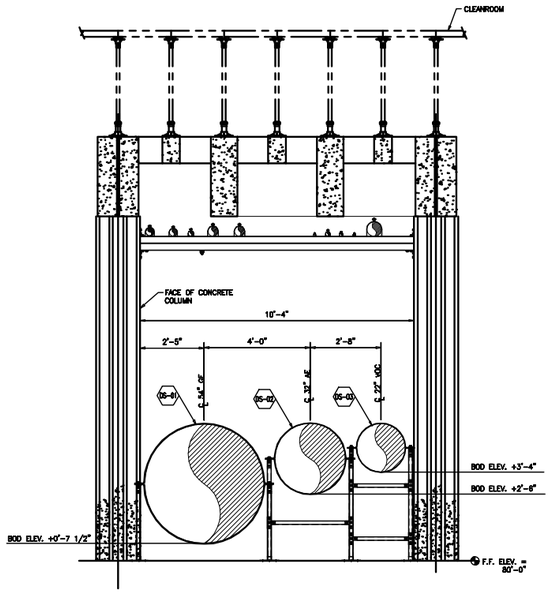

DUCT SUPPORT ASSEMBLY DSA-01

SCALE: 1/2" = 1'-0"
DWG. CDMS-2BA-1 & 2BB-1
14 REQUIRED

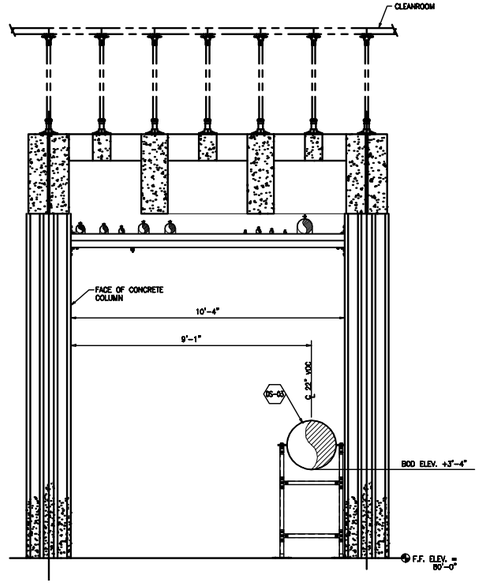

DUCT SUPPORT ASSEMBLY DSA-02

SCALE: 1/2" = 1'-0"
DWG. CDMS-2BB-1
2 REQUIRED

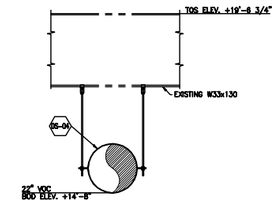

DUCT SUPPORT ASSEMBLY DSA-03

SCALE: 1/2" = 1'-0"
DWG. CDMS-2BB-1
1 REQUIRED

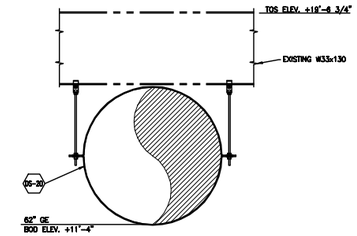

DUCT SUPPORT ASSEMBLY DSA-05

SCALE: 1/2" = 1'-0"
DWG. CDMS-2BB-1
1 REQUIRED

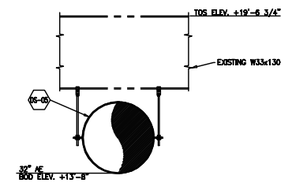

DUCT SUPPORT ASSEMBLY DSA-04

SCALE: 1/2" = 1'-0"
DWG. CDMS-2BB-1
1 REQUIRED

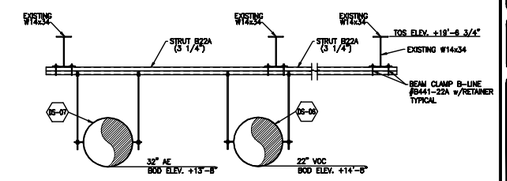

DUCT SUPPORT ASSEMBLY DSA-06

SCALE: 1/2" = 1'-0"
DWG. CDMS-2BB-1
1 REQUIRED

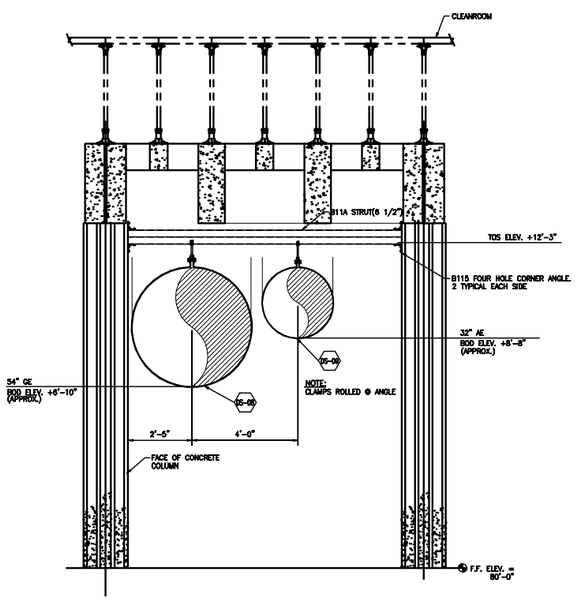

DUCT SUPPORT ASSEMBLY DSA-07

SCALE: 1/2" = 1'-0"
DWG. CDMS-2BB-1
1 REQUIRED

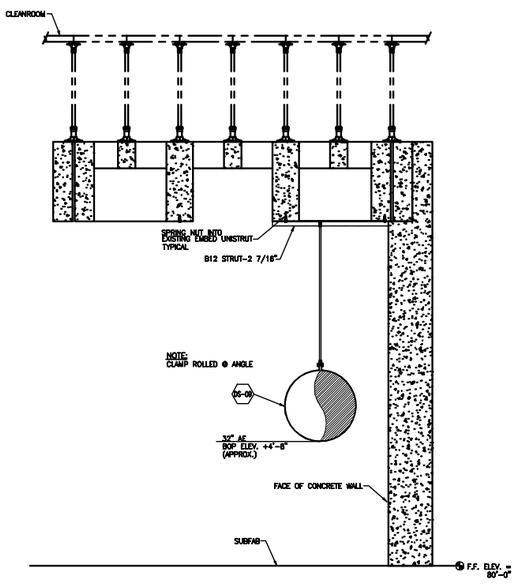

DUCT SUPPORT ASSEMBLY DSA-08

SCALE: 1/2" = 1'-0"
DWG. CDMS-2BB-1
1 REQUIRED

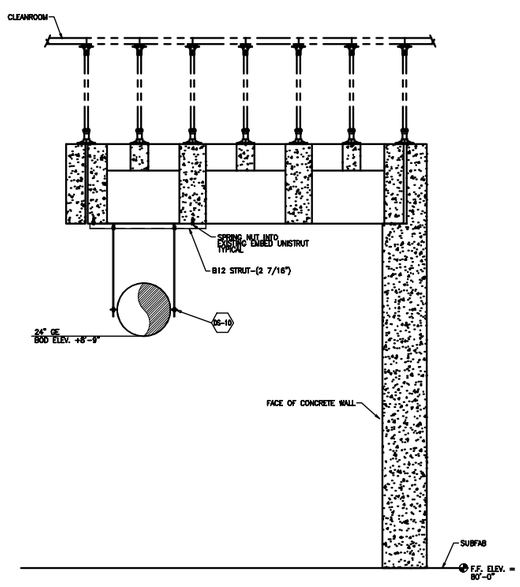

DUCT SUPPORT ASSEMBLY DSA-09

SCALE: 1/2" = 1'-0"
DWG. CDMS-2BB-1
5 REQUIRED

SAMPLE DRAWING

SUPPORTS

DUCT SUPPORT DETAILS

MDS
Mechanical Drafting Services Inc.
Drafting & Design for Today's Construction
100 S. Adkins Way, Suite 105
Meridian, Idaho 83642
Voice: (208) 888-1631
Fax: (208) 888-7465

NOTE: These drawings are provided as a convenience. It is each contractors responsibility to verify sizes, dimensions, etc. We assume no liability. MDS Inc.

REVISIONS

REV	BY	DESCRIPTION	DATE
A	XX	ISSUE FOR REVIEW	00/00/00

GENERAL NOTES

KEY NOTES

DRAWING

PROJECT NUMBER:	
MDS JOB No:	
PROJECT MGR:	
DRAWN BY:	DATE:
CHECKED BY:	DATE:
CAD FILE: MS-003	
SCALE: NONE	
DRAWING NUMBER: MS-003	REVISION: A

SUPPORTS